
ASSIGNMENT -PART-I- ENGLISH

Use extra sheets of same colour (Sky Blue) where ever required WORK SHEET-I- RECOGNISE NOUNS

Look at the picture and tick the correct noun

	LOOK at the picture at	id tick the correct hour	
	Thing	And A	Place
TI TO SERVICE STATE OF THE SER	Animal	Y A Y	Thing
el Too de	Thing		Animal
	Person		Thing
	Place		Person
	Person		Thing
SONOL	Animal		Animal
223223	Place		Thing
المَّالِينَ المَّالِينَ المَّالِينَ المَّالِينَ المَّالِينَ المَّالِينَ المَّلِينَ المَّلِينَ المَّلِينَ المُ	Person		Place
	Thing		Person




WORK SHEET-II- IDENTIFYING NAMING WORDS (NOUNS)

A NOUN IS A PERSON, PLACE OR THING.

Circle the words representing Nouns

THE	BIG	BUS		DOOR
CAT	STICK	WIN	THIS	ATE
ON	CHILD	APPLE	MOM	PEN
RUG	GO	IS	PEN	HOW
DOG	BIKE	SUN	DESK	ROOM
FIND	ARE	RED	HAND	IT .
RAM	JUNGLE	FAT	SCHOOL	WE




WORK SHEET-III- USE OF NOUNS IN SENTENCES

Complete the sentences using the nouns given below –



- 1. This is my
- 2. I like to eat.....
- 3. My pet is a
- 4. I like to play
- 5. Thesmell very sweet.
- 6. Her name is
- 7. There are four.....
- 8. She wears



WORK SHEET-IV

One is never alone when one is with books. Sitting in your room with your book you could go off to far off places, meet all kinds of people, animals, birds and even fairies. What fun! Reading will teach you many new words. You will write better and speak well. Read books to discover lots of new things!!

Read any two stories from the Panchatantra Series.

- ❖ Draw a picture of your favourite character from each story.
 Page No. 4 & 5
- Below the picture write five sentences about the character.

WORK SHEET- VI


Explore the special features of any three countries of your choice and make a Scrapbook/Album/PPT

Criteria: You need to Research on- ★ Name of the Country, Map, Flag, Currency, Language, Ways of greeting, Traditional dress, Traditional dance, Famous food, Festivals and Interesting places to visit. ★ Collect relevant pictures, artefacts, related facts and present it creatively.

Learning Outcome: Learners will enhance their Research skills by collecting facts.

Note -Use minimum 1 Sheet for each country or at least 5 slides per country

Page No. 7-9




WORK SHEET-V- MAKE YOUR WORD POWER STRONG

The letters of the word below are jumbled. Figure out what the word is and write it on the line. Some clues have been given in the boxes to find the answer.

Some clues have been gi	verrin the boxes to fine	tire dristrer.	
F F 4 1 1 . F 4 2 .	2.	3.	4.
5.	6.	7.	8.

1. cktebu	

- 2. Chloso usb
- 3. sihf
- 4. Niuterruf
- 5. seprag
- 6. Dtentus
- 7. ootdcr



ASSIGNMENT -PART-II- MATHS

Use extra sheets of same colour (Pink) where ever required **WORKSHEET-I** -5 DIGIT NUMBER

Write down 1 to 8 (8 digits) on small chits, fold them up in a bowl, pick up randomly five chits and record the numbers written on them on a paper and then complete the table given below

Digits Picked up Row No.1 Row No.2 Largest No. from digits in row 1 Row No.3 Successor of this Number Row No.4 Predecessor of this Number Row No.5 Smallest No. from digits in row 1 Successor of this Number Row No.6 Predecessor of this Number Row No.7 Row No.8 Successor of Digits in Row-1 Row No.9 Largest No. from these digits Row No.10 Smallest No. from these digits Row No.11 Predecessor of Digits in Row-1 Row No.12 Largest No. from these digits Row No.13 Smallest No. from these digits Row No.14 Over all Largest Number formed Over all Smallest Number formed Row No.15

Colour the tables with the given colour code & learn it:

Eights-> Pink Nine->Blue Ten->Orange Eleven->Green Twelve->Yellow
Thirteen->Brown

_									
1	2	3	4	5	6	7	8	9	10
2	4	6	8	10	12	14	16	18	20
3	6	9	12	15	18	21	24	27	30
4	8	12	16	20	24	28	32	36	40
5	10	15	20	25	30	35	40	45	50
6	12	18	24	30	36	42	48	54	60
7	14	21	28	35	42	49	56	63	70
8	16	24	32	40	48	56	64	72	80
9	18	27	36	45	54	63	72	81	90
10	20	30	40	50	60	70	80	90	100
11	22	33	44	55	66	77	88	99	110
12	24	36	48	60	72	84	96	108	120
13	26	39	52	65	78	91	104	117	130

Subtract and find the answer:

Add and find the answer:

Write the tables from 2 to 15 and then learn.

Find Total of first 5 rows of each column in row no. 11

Find Total of next 5 rows of each column in row no. 12


Write difference of row no. 12 & 11 in row no. 13

Write total of row no. 11 and 12 in row no. 14

<u> </u>	TOTAL	ot row	110.	4110	"	1 1 0 11	110	•			
Row No.1	5	6	7	8	9	10	11	12	13	14	15
2											
3											
4											
5											
6											
7											
8											
9											
10											
11											
12											
13											
14											

'Personal number wall'

Make your personal number wall using the given bubbles. This wall will include the information about you on the given aspects given below. Write the roman numerals corresponding to each aspect in the given space.



CROSSWORD PUZZLE

Complete the puzzle with the help of given clues. Clues are given in expanded form Criteria: ·Follow the clues appropriately. ·Consider the short form of the clue

а		Ь		С		d
			е		f	
			9			
h						
	I					

CLUES

Down

b.
$$9000 + 400 + 30 + 1$$

c.
$$3000 + 700 + 4$$

e.
$$700 + 50 + 1$$

$$f. 4000 + 300$$

Across

a.
$$5000 + 400 + 90$$

c.
$$300 + 40 + 4$$

$$e.7000 + 40$$

g.
$$5000 + 400 + 30 + 3$$

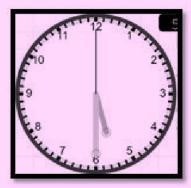
$$h.200 + 10 + 3$$

i.
$$9000 + 30 + 8$$

On additional separate sheets

Research on time difference of different countries with IST and represent it on A4 sheet. Draw different clocks and show the timings of different places on it. Criteria: Find the time of different places on Globe. (Canada, China, Japan, Korea, Australia)

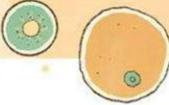





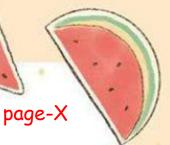
Show the timing of different countries by drawing it on clock and compare it with IST. Show whether it is behind or ahead as compared to India. •prepare separate sheet for each country -at least five countries

Example:- IST China

China is 2 hours 30 minutes ahead of India







ASSIGNMENT -PART-III- HINDI

Use extra white sheets where ever required

WORK SHEET-I

page-1

किन्ही पाँच पालतु पशुओ और तीन पक्षिओ की बोली लिखिए और उनके चित्र चिपकाये:

WORK SHEET-II

page-2

शब्द के अंतिम वर्ण से नए शब्द बनाकर 10 शब्दों की- लड़ी पूरी कीजिए-









page-3

WORK SHEET-III

भारत देश पर छह से दस वाक्य लिखिए

WORK SHEET-IV

page-4

देश भक्ति से संबंधित दो कविताएँ संकलित कर लिखिए।

WORK SHEET-V

page-5


वर्ग पहेली में से भारत की 10 पर्मुख नदियो के नाम ढूँढ कर लिखो

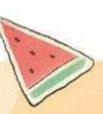





page-6

दस संज्ञा शब्द लिखो अब उनके वचन एवम् लिंग बदलो









page-X

ASSIGNMENT -PART-IV- PUNJABI

Use extra Light green sheets where ever required

WORK SHEET-Iਅਾਪਣੇ ਘਰ ਦੇ ਸਾਰੇ ਮੈਂਬਰਾਂ ਦੀਆਂ ਤਸਵੀਰਾਂ ਇਕੱਠੀਆਂ ਕਰਕੇ ਇੱਕ ਕੋਲਾਜ਼ ਤਿਆਰ ਕਰੋ। ਆਪਣੇ ਆਪ ਨੂੰ ਕੇਂਦਰ ਵਿੱਚ ਰੱਖ ਕੇ ਬਾਕੀ ਤਸਵੀਰਾਂ ਚਿਪਕਾਓ ਅਤੇ ਉਨ੍ਹਾਂ ਬਾਰੇ ਦੋ-ਦੋ ਵਾਕ ਲਿਖੋ। ਉਦਾਹਰਨ :- ਮੇਰੀ ਦਾਦੀ ਜੀ ਦਾ ਨਾਂ ······........ ਹੈ। ਉਹ

ਬਹੁਤ ਨਿਮਰ ਸੁਭਾਅ ਦੇ ਹਨ।

WORK SHEET-II page-2

ਮੰਨ ਲਓ ਤੁਸੀਂ ਪੁਸਤਕ ਮੇਲੇ ਵਿੱਚ ਘੁੰਮ ਰਹੇ ਹੋ। ਬਹੁਤ ਸਾਰੇ 'ਸਟਾਲ' ਹਨ। ਪੁਸਤਕ ਮੇਲਾ ਬਹੁਤ ਵੱਡਾ ਹੈ। ਬੱਚਿਆਂ ਲਈ ਇੱਕ ਵੱਖਰਾ ਹਾਲ ਹੈ; ਪੁਸਤਕ ਮੇਲੇ ਬਾਰੇ 8-10 ਲਾਈਨਾਂ ਲਿਖੋ ਕਿ ਤੁਸੀਂ ਉੱਥੇ ਕੀ ਕੁੱਝ ਦੇਖਿਆ।

WORK SHEET-III page-3

ਕੋਈ ਦਸ ਨਾਂਵ (Noun) ਲਿਖੋ ਤੇ ਉਨਹਾਂ ਦੇ ਲਿੰਗ (Gender) ਤੇ ਵਚਨ (Number) ਬਦਲੋ

WORK SHEET-IV page-4

"ਮੇਰਾ ਘਰ" – ਦਸ ਸਤਰਾਂ ਦਾ ਲੇਖ ਲਿਖੋ

ASSIGNMENT -PART-V- SCIENCE

Use extra Lemon coloured sheets where ever required

WORK SHEET-I page-1

Prepare a collage of at least 5 different animals, list their food and feeding habits on a neatly prepared chart on A_4 sheet in tabular form

WORK SHEET-II page-2

'Health is wealth'- To ensure the general health of your family, you should increase your intake of water. Suggest five measures to take water in different ways during the day. Write the recipe of two such health drinks. Take help from your parents to write the recipes. Make them during the holidays and enjoy with your family.

WORK SHEET-IIi page-3

Imagine yourself as any one of the animals or birds whose activities you loved to watch in the following channels - National Geographic, Discovery, Animal Planet. Describe your home in few sentences. You can include the following points-

- Name of your shelter, e.g. bird-nest.
- How and where do you make your shelter?
- What is special in your home and why you like it?
- Who all live with you?

Which activity do you like to do there? [] Draw a picture of your shelter

WORK SHEET-IV page-4

Based on chapter 5 of your science book prepare a one page write up on "Our Body is a Wonderful Machine"

WORK SHEET-V page-5

Write down at lest 5 extra question answer from your science chapter "Food and Nutrition in Humans"

WORK SHEET-VI page-6

Write down at lest 5 extra question answer from your science chapter " Birds"

ASSIGNMENT -PART-VI- SOCIAL SCIENCE

Use extra light peach sheets where ever required

WORK SHEET-I page-1

"The Earth at a Glance"

Collect the pictures of any five artificial satellites revolving around the Earth .Paste them on a A_4 sheet. Write the following information on the comment sheet:-

1. Name of the satellite

2. Use of the satellite

Example:- INSAT 1B is used to give weather information.

WORK SHEET-II page-2

Share your experience about the place you will visit during vacations. Support your project with photographs.

Collect information and facts under the following sub-headings:-

1. Introduction (location, Climate) 2. Culture and Tradition 3. Dress 4. Food habits 5. Occupation 6. Your own personal experiences with related place.

WORK SHEET-III page-3

Prepare 10 MCQ (Not done earlier) from each lesson learn so far in class (April-May)

ASSIGNMENT -PART-VII- COMPUTER SCIENCE


Use extra pale yellow sheets where ever required

WORK SHEET-I page-1

Investigate and locate your school location using Google Maps and bring the print out in A4 size paper.

WORK SHEET-II page-2

Prepare a beautiful PPT of at least 5-7 slides on any of the seven worders of the world , take out print of each slide on A4 coloured sheets of the prescribed colour for this section



केवल अविभावकों के लिए

प्रिय अविभावक, नमस्कार आप से विनम् अनुरोध है कि नीचे आपके बच्चे के दैनिक जीवन से जुड़ी कुछ अच्छी आदतें दी गई हैं। क्या आपका बच्चा अपने दैनिक जीवन में इन अच्छी आदतों का अनुसरण / पालन करता है। कुप्या हां / ना में उत्तर दें।

 क्या आपके बच्चे ने सुबह उठकर सबसे पहले अपने बड़ों का अभिवादन किया? 	1
2. क्या आपके बच्चे ने दंतधवान एवं नित्य क्रिया से निवृत्त होकर ॐ का उच्चारण किया?	2
 क्या आपका बच्चा अपने से बड़ों का सम्मान करता है? 	3
4. क्या आपका बच्चा हमेशा सच बोलता है?	4
5. क्या आपका बच्चा अपना गृहकार्य समय पर पूरा करता है?	5
 क्या सभी के साथ आपके बच्चे का व्यवहार अच्छा होता है? 	6
7. आपका बच्चा अपने छोटो से प्यार करता है?	7
8. आपके बच्चे ने कभी किसी का मज़ाक उड़ाया है?	8
9. क्या आपका बच्चा ज़रूरत मंद की सहायता करता है?	9
10.क्या आपका बच्चा मेहनती है?	10
11.क्या वो हमेशा प्यार से बातें करता है?	11
12.क्या आपका बच्चा बड़ों के बीच बोलता है?	12
13.क्या वो दूसरे की वस्तुएँ पूछ कर लेता है ?	13
14.क्या आपका बच्चा दूसरों के ऊपर कॉमेंट्स पास करता है और मज़ाक बनाता है?	14
15.दूसरे द्वारा आपके बच्चे को कोई वस्तु दिए जाने पर क्या वो उसको धन्यवाद करते हैं?	15
16.आपका बच्चा अपनी किताबें व्यवस्थित करके रखता है?	16
17.क्या वह सुबह समय पर उठता है?	17
18.क्या उसके पढ़ाई करने का समय निश्चित है?	18
19.क्या वह गलती करने पर माफ़ी माँगता है?	19
20.क्या वह दूसरों के काम में दख़ल देता है?	20
21.क्या वो बाहर की चीज़ें खाना ज़्यादा पसंद करता है?	21
22.क्या वह अपने से बड़ों की बातें मानता है?	22
23.क्या वह घर के कामों में अपनी मम्मी की सहायता करता है?	23
24.क्या वह किसी से द्वेष भावना रखता है?	24
25.क्या वह अपने काम के प्रति ईमानदार है?	25
26.क्या वह दिन में दो बार ब्रुश करता है?	26
27.खाना खाने से पहले व खाना खाने के बाद हाथ साबुन से अच्छी प्रकार से धोता है?	27
28.क्या वह अपने नाखूनों को साफ़ रखता है?	28
29.क्या आपका बच्चा सुबह का नाश्ता सही समय पर करता है?	29
30.क्या आप का बच्चा पौष्टिक भोजन करता है?	30
	1

SCHOOL ANNUAL MAGAZINE CALLING!!!

Dear Students,

Greetings of the day!

The school magazine is gearing up to showcase the creative pursuits of its talented students. Hence, we invite the valuable entries from you for the session 2025-26. You can submit:

- 1. Self-composed poems, articles, stories, drawings on any topic.
- 2. Decent jokes and puzzles.
- 3. Articles (self-composed) on special days that take place throughout the year.
- 4. You can submit articles/poems on the following topics also:
- i) Your favourite music band and why is it special to you.
- ii) Write an article stating some of the ways in which children can handle bullying in school. You can share a related story also.
- iii) Why Discipline is Critical, It Gives You Natural Power, Increases Potential.
- iv) An Unforgettable Act of Kindness: Write about an act of kindness that you did or was done for you.
- v) Eco Warriors: Adopt a plant this summer and narrate how you felt taking care of it. (Attach related photographs)
- vi) Superheroes Amongst Us: Story of a person around you, who has been a real superhero (especially in recent Indo-Pak Conflict)
- vii) Let's Play Sports: Enjoying and learning different games during vacations
- viii) Recycling and Upcycling projects: Any project that you took up during the vacations to recycle or upcycle. Please attach the related photographs.
- ix) Math Games and Puzzles & Innovative and Easy Kids Recipes
- x) The Amazing Word of Animals: Fascinating Facts and Quiz
- xi) Reviews and Recommendations of Good Books

Last Date for Submission: July 15, 2025

Email id for sending the content: Lteskks@gmail.com

Kindly keep the following points in mind while submitting your work:

- 1. Content for the magazine to be emailed on the given email id only.
- 2. Mention name, class and section properly
- 3. Mail self-composed articles, poems, stories, puzzles etc. in MS Word format only along with your passport size photo.
- 4. All pictures and drawings should be mailed in JPEG format.
- 5. Only one creative work will be accepted per child.

Sd.