

KKCS SINGHEWALA Session 2024-25 GRADE -III

Students Name

Section

Summer Vacation

Summer Vacation is probably the best time of the year for you all; it's time for lots of ice cream, time to visit grandparents / relatives and getting pampered to no end and of course bonding with cousins. School is fun too, with learning happening at all times, summer vacation can also be a time for learning with lots of activities around. Here are few tasks for you to be completed during these vacations. Do remember to complete the given tasks after reading them carefully. You need to bring your research work to school on the first day of school without fail. Happy Holidays!

Some Tips to make this holiday special:

- > Have a family dinner every day of the holidays.
- Play board games with your parents and sibling and show them who is the smartest.
- > Visit your grandparents and relatives whom you have not seen for a few years.
- > Spend some quality time with an elderly person in the family or neighbourhood.

Children if you are stuck, please feel free to contact us on the given number or e-mail id.

Helpline: Coordinator's Helpline: Ms SAPNA GUPTA - 9056676021 (Between 10 am to 12.00 noon only to avoid any inconvenience) For any suggestions & feedback please mail us at <u>lteskks@gail.com</u>



Some useful tips for summer vacation

Some do's and don'ts during summer vacation:

Do's

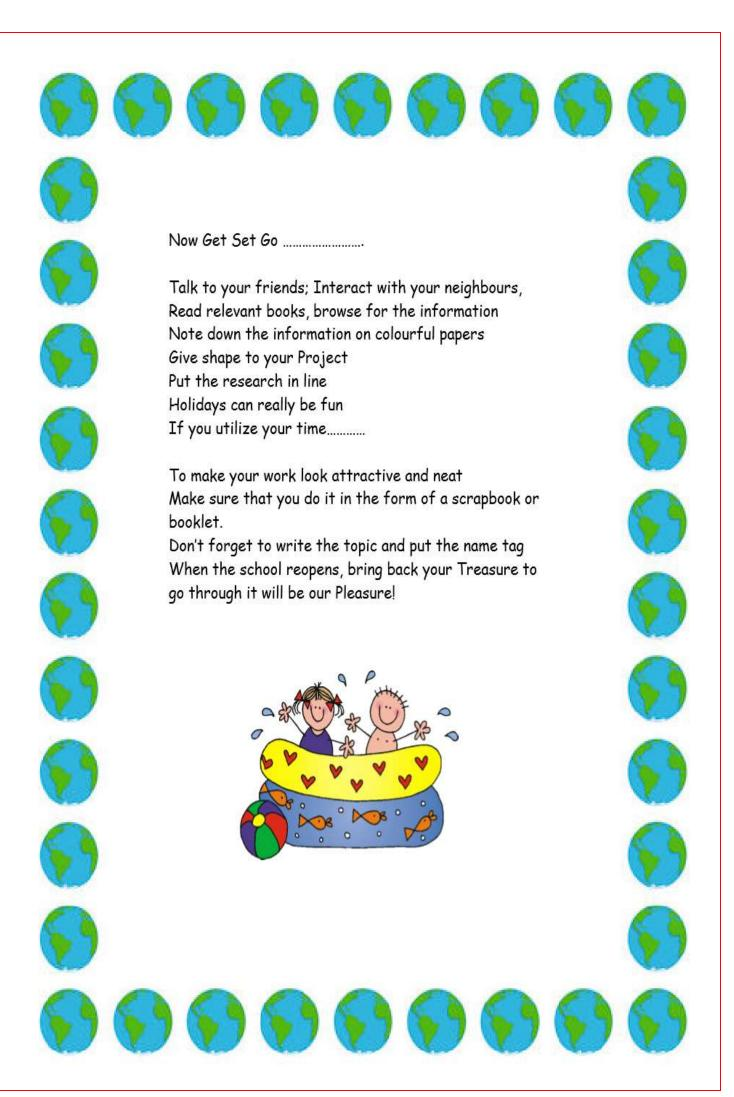
- \checkmark Drink lots of water.
- \checkmark Carry a water bottle everywhere you go.
- \checkmark Wear light cotton clothes.
- ✓ Have plenty of seasonal fruits like musk-melon, water-melon, orange, cucumber, etc.
- \checkmark Drink a glass of buttermilk every meal time.
- \checkmark Discover your creativity through Research worksheets.
- \checkmark Study for half an hour to one hour every day.
- \checkmark Explore various games.
- ✓ Enjoy your holiday trips.

Don'ts:

- \checkmark Don't be out of house in afternoon sun.
- \checkmark Don't have junk food.
- \checkmark Don't watch too much TV.
- \checkmark Don't waste time in being lazy.
- \checkmark Don't dirty your place of living.







ACTIVITIES & TASKS

Prepare your home work Project book with coloured sheets and keep different colours for different subjects

Science – Light Green

Punjabi - Light Purple

Social Sc. -Light Grey

Comp. Sc– Light Yellow

English – Pink Hindi-Sky Blue Art - White

ACTIVITIES FOR FUN

ACTIVITY -I

Read an age story book. Describe any three characters of this book in your own words.

ACTIVITY -II

Watch any English movie of your taste and make a storyboard in your own words.

TASKS -

TASK-I: UOI – Scrapbook/Album/ PPT.

Explore the special features of any three countries of your choice and make a Scrapbook/Album/ PPT.

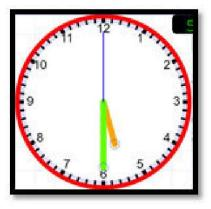
Criteria: You need to Research on- ★ Name of the Country, Map, Flag, Currency, Language, Ways of greeting, Traditional dress, Traditional dance, Famous food, Festivals and Interesting places to visit. ★ Collect relevant pictures, artefacts, related facts and present it creatively.

Learning Outcome: Learners will enhance their Research skills by collecting facts.

TASK-II: Maths – Research on time difference of different countries with IST and represent it on A4 sheet. Draw different clocks and show the timings of different places on it.

Criteria :- •Find the time of different places on Globe. (Canada, China, Japan, Korea, Australia)





• Show the timing of different countries by drawing it on clock and compare it with IST. Show whether it is behind or ahead as compared to India. •Make a booklet of it.

Example:-

IST

China

China is 2 hours 30 minutes ahead of India

TASK-III: English - Fun Activity on Noun

TASK-IV: Hindi - भारत देश पर छह से दस वाक्य लिखिए |

TASK-V : Punjabi- ਆਪਣੇ ਆਪ ਨੂੰ ਕੇਂਦਰ ਵਿੱਚ ਰੱਖ ਕੇ ਆਪਣੇ ਪਰਿਵਾਰ ਦੇ ਸਾਰੇ ਮੈਂਬਰਾਂ ਦੀਆਂ ਤਸਵੀਰਾਂ ਚਿਪਕਾਓ | ਅਤੇ ਕਿਸੇ ਇੱਕ ਮੈਂਬਰ ਬਾਰੇ ਪੰਜ ਲਾਈਨਾਂ ਲਿਖੋ।

TASK-VI : Social Science - Research on any two of the 7 wonders of the world and write short paragraphs of 7-8 sentences about each creatively. Stick related pictures. Do it on A4 size paper.

TASK-VII: Computer Science- Investigate and locate your school location using Google Maps and bring the print out in A4 size paper.

TASK-VIII: Art & Craft- Create a Warli painting or a Kolam art on an A4 Size black chart.

TASK-IX: Hindi - देश भक्ति से संबंधित दो कविताएँ संकलित कर लिखिए |

TASK-X : English – Reading comprehension

TASK-XI : Maths - Crossword Puzzle

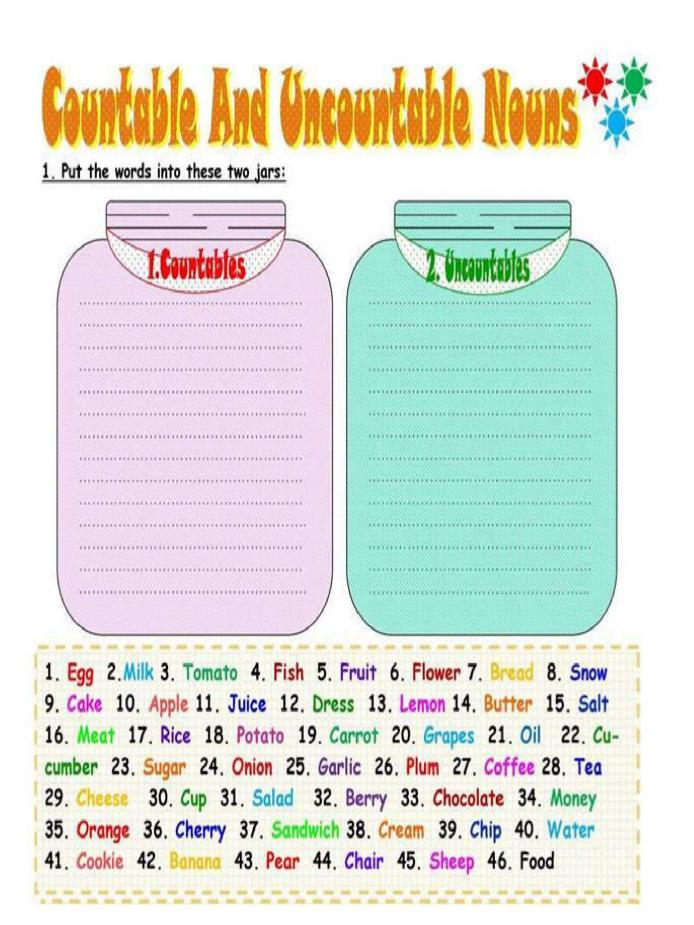
TASK-XII : General Science Prepare a collage of at least 5 different animals , list their food and feeding habits on a neatly prepared chart on A_4 sheet in tabular form

CREATIVITY

16th is Father's Day –Prepare a Greeting for your Dad

NOTE – The entire home work done must be submitted in the shape of spiral bound project for Summer Home work

TASK-III: English - Fun Activity on Noun,



ENGLISH COMPREHENSION WORKSHEET

Read the given passage on Asia continent and answer the following questions. FUN FACTS OF ASIA CONTINENT

Asia is a vast continent, so large that it takes up a third of the entire world's land area. This automatically makes it the most populous continent on the planet. Asia is a

TASK-X:

continent of uniqueness and fascination all brought about by

its cultures, economies, populations, landscapes, plants and animals. The oldest civilizations, highest peaks, populous cities, and tallest buildings are all found in <u>Asia</u>. Below you will find some interesting facts about Asia. Facts about culture, geography, animals, plants, and more!

• Asia's population is over 4 billion people. It is greater than that of the all the other continents combined.

• Both the highest point on land, <u>Mount Everest</u> (over 8,848 meters above sea level), and the lowest point on land, the Dead Sea (-395meters), are found in Asia. It is the continent of varied landscapes.

- India is the world's leading producer of Mangoes. Every year it produces about 12 million tons of the fruit.
- Of the top ten tallest buildings in the world, nine are found in Asia.
- Only two countries in the world, India and China, have a population above 1 billion people, and both of them are in Asia.
- The ten largest shopping malls in the world are all located in Asia.
- The <u>Arabian Desert</u> found in Saudi Arabia is the world's largest continuous sandy desert.

• Out of the three largest economies in the world, two are in Asia-China (second), and Japan (third)

- Some of the most fascinating and revered animals-the tiger, giant panda, king cobra, Komodo dragon, and Asian Elephant-are all found in Asia.
- Turkey is home to the world's tallest man (8 feet, 3 inches). The world's tallest woman (7 feet, 8 inches) comes from China.
- Indonesia is made up of over 17,000 islands.
- 1. Indonesia is made up of how many islands?
- 2. Which country is the leading producer of mangoes?
- 3. Which are the two countries who have the population above 1 billion?
- 4. Which is the world's largest sandy desert? Where is it found?
- 5. Where does the world's tallest man live?



TASK-XI:

MATHS FUN WORKSHEET CROSSWORD PUZZLE

Complete the puzzle with the help of given clues. Clues are given in expanded form Criteria: ·Follow the clues appropriately. ·Consider the short form of the clue

۵		Ь		С		d
			e		f	
			9			
h						
	I					

CLUES:-

Down a. 5000 + 500+ 20 b. 9000 + 400 + 30 + 1 c. 3000 + 700 + 4 d. 4000 + 3 e. 700 + 50 + 1 f. 4000 + 300 Across a. 5000 + 400 + 90 c. 300 + 40 + 4 e. 7000 + 40 g. 5000 + 400 + 30 + 3 h. 200 + 10 + 3 i. 9000 + 30 + 8

FEEDBACK FORM									
(To be filled in by parent and student after discussion with each other)									
Form has been devised for the first time to know the views of the parents as well as students about home work									
1. The Holiday's Homework was:	a) Lengthy	b)Short	c)Appropriate						
2. You required help:	a) Continuously	b) Occasionally	c) Never						
3. The time given to complete the assignment was:									
	a) Appropriate	b) Too less	c) Too much						
4. The information required was:	a) Easily available	b) Difficult to find							
5. Did your child enjoy doing the Homework? If 'Yes', why and if 'No' why not?									
6. The most interesting part of the homework was									
7. While doing the homework, I learnt									
8. Which of the activity did your child enjoy the most?									
9. What other activities would you like to do with your child during holidays?									
10. How do you think your child benefited through holiday homework?									
(To be submitted to the Class Teacher along with home work)									